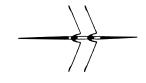
Race 5a: 07:00 AM U23 Mens 2x Flight



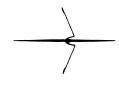
Place	Bow	Orga	anization	Net Time	%	Delta	Raw	Handicap	Penalty	Start	Finish
1st	1	Oklahoma City University	(J. Von Peters)	06:33.25			06:33.25			07:03:38.19	07:10:11.44
2nd	2	Craftsbury (H. Moore)		06:36.58	0.8%	00:03.33	06:36.58			07:04:11.35	07:10:47.93
3rd	4	Michigan - Men (A. Reckl	ess)	06:46.42	3.3%	00:09.84	06:46.42			07:05:11.97	07:11:58.39
4th	3	Potomac BC (A. Taaffe)		06:46.97	3.5%	00:00.55	06:46.97			07:04:38.98	07:11:25.95
5th	5	Penn AC (T. Dawson)		06:48.05	3.8%	00:01.08	06:48.05			07:05:39.53	07:12:27.58
1900		1920	1940	1960		1980		2000			
1			O	klahoma	City Univers	sity					
2				06:3	36.58			C	raftsbury	Sculling Ce	nter
3		06:46.42	<u> </u>					U	niversity	of Michigan	Mens Crew
4		06:46.97	_					P	otomac E	Boat Club	
5		06:48.05						P	enn A.C.	Rowing Ass	sociation

Race 6a: 07:00 AM U23 Mens 2-Flight



Place	Bow	Organization		Net Time	%	Delta	Raw	Handicap Penalty	Start	Finish
1st	9	Dev Camp - Wisc Men (S. Hoidal)		06:42.15			06:42.15		07:08:02.81	07:14:44.96
2nd	10	Dev Camp - Northeastern Men A (L. Harwood)		06:50.00	2.0%	00:07.85	06:50.00		07:08:38.76	07:15:28.76
3rd	15	Unaffiliated (J. Mallen)		06:51.86	2.4%	00:01.86	06:51.86		07:11:10.08	07:18:01.94
4th	14	Penn AC B (H. Hoffstot)		06:52.05	2.5%	00:00.19	06:52.05		07:10:38.09	07:17:30.14
5th	12	Dev Camp - Northeastern Men B (T. Weaser)		06:58.89	4.2%	00:06.84	06:58.89		07:09:41.90	07:16:40.79
6th	11	Michigan - Men (S. Pieterse)		07:00.00	4.4%	00:01.11	07:00.00		07:09:09.56	07:16:09.56
	13	Penn AC A (K. Kennedy)		Scratch						
1900	1	1920 1940	1960		198	0	2000			
1900		1920 1940	1900	ı	190	U	2000			
1					06:4	12.15		JSR Development Ca	amp - U. Wiso	consin Men
2		06:50.00					L	JSR Development Ca	amp - Northea	astern Men A
3		06:51.86						Inaffiliated (USA)		
4		06:52.05					P	enn A.C. Rowing As	sociation B	
5		06:58.89					L	JSR Development Ca	amp - Northea	astern Men B
6		07:00.00						Iniversity of Michigar	Mens Crew	

Race 7a: 07:00 AM U23 Mens 1x Flight



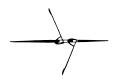
Place	Bow		Organization		Net Time	%	Delta	Raw	Handicap Penalty	Start	Finish
1st	20	Craftsbury (B. Dan	n)		06:49.28			06:49.28		07:14:27.43	07:21:16.71
2nd	24	Saratoga (R. Allen)			07:20.20	7.6%	00:30.92	07:20.20		07:16:24.50	07:23:44.70
3rd	22	Maritime Rowing Cl	ub (C. Aronson)		07:20.60	7.7%	00:00.40	07:20.60		07:15:30.24	07:22:50.84
4th	23	Unaffiliated A (K. R	teelick)		07:26.06	9.0%	00:05.46	07:26.06		07:16:00.05	07:23:26.11
5th	21	Potomac BC (G. Cl	harte)		07:32.57	10.6%	00:06.51	07:32.57		07:15:04.99	07:22:37.56
6th	19	Unaffiliated A (J. H	ills)		07:53.35	15.7%	00:20.78	07:53.35		07:13:55.53	07:21:48.88
1700)	1760 l	1820 l	1880 	19)40 	20				
1							6:49.28	Craftsbur	y Sculling Center		
2			07:20.20	-				Saratoga	Springs High School/S	Saratoga Rowi	ng Associatio
3			07:20.60	_				Maritime	Rowing Club		
4			07:26.06 +					Unaffiliate	ed (USA) A		
5		07:32.	57 ←					Potomac	Boat Club		
6	-	67:53.35						Unaffiliate	ed (USA) A		






Place	Bow	Organiz	ation		Net Time	%	Delta	Raw	Handicap	Penalty	Start	Finish
1st	31	U23 Women's Selection Camp	p (B. Syverson)		07:16.07			07:16.07			07:21:02.03	07:28:18.10
2nd	28	Craftsbury A (K. Burke)			07:17.99	0.4%	00:01.92	07:17.99			07:19:33.84	07:26:51.83
3rd	30	Unaffiliated (M. Pearson)			07:18.62	0.6%	00:00.63	07:18.62			07:20:38.93	07:27:57.55
4th	27	Potomac BC (N. Eisermann)			07:27.14	2.5%	00:08.52	07:27.14			07:19:01.58	07:26:28.72
5th	29	Craftsbury B (C. Crowley)			07:37.03	4.8%	00:09.89	07:37.03			07:20:07.50	07:27:44.53
6th	32	GMS Rowing (K. DeHaven)			07:43.52	6.3%	00:06.49	07:43.52			07:21:34.78	07:29:18.30
7th	33	Bachelors (A. Stafford)			07:51.71	8.2%	00:08.19	07:51.71			07:22:02.31	07:29:54.02
1800)	1840	1880		1920		19	960	20	00		
1								07:16	5.07	USR	owing	
2								07:17.99	-{{	Crafts	sbury Scullir	ng Center A
3							0	7:18.62	- { 	Unaff	iliated (USA	.)
4					07:2	27.14	-{{			Poton	nac Boat Cl	ub
5			07:37	.03	_					Crafts	sbury Scullir	ng Center B
6		07:43.	52 🕀							GMS	Rowing Ce	nter
7		07:51.71								Bache	elors Barge	Club

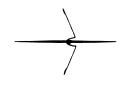
Race 9a: 07:00 AM U23 Womens 2-Flight



Place	Bow	Organization	Net Time	%	Delta	Raw	Handicap Penalty	Start	Finish
1st	37	U23 Women's Selection Camp A (G. Luczak)	07:29.51			07:29.51		07:24:45.87	07:32:15.38
2nd	38	U23 Women's Selection Camp B (C. Holm)	07:51.40	4.9%	00:21.89	07:51.40		07:25:26.90	07:33:18.30
3rd	39	All-American (K. Bennett)	08:10.57	9.1%	00:19.17	08:10.57		07:25:49.91	07:34:00.48
	40	Saratoga (K. Wagner)	Scratch						

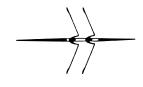


Race 10a: 07:00 AM U23 Womens 1x Flight



Place	Bow		Orga	anization		Ne	t Time	%	Delta	Raw	Handica	Penalty	Start	Finish
1st	43	Craftsbury (A.	Da'loia-Mo	ore)		30	3:02.39			08:02.39			07:28:26.90	07:36:29.29
2nd	45	Steel City (S. I	Maddamma	a)		30	3:09.95	1.6%	00:07.56	08:09.95			07:29:40.64	07:37:50.59
3rd	46	Bachelors (A.	Couwenho	ven)		30	3:10.79	1.7%	00:00.84	08:10.79			07:30:05.43	07:38:16.22
4th	47	All-American A	(A. Doolir)		80	3:19.06	3.5%	00:08.27	08:19.06			07:31:15.71	07:39:34.77
5th	44	Undine (K. Mo	Fetridge)			30	3:23.84	4.4%	00:04.78	08:23.84			07:28:56.86	07:37:20.70
6th	48	All-American B (B. Paret)					3:48.47	9.6%	00:24.63	08:48.47			07:31:45.71	07:40:34.18
1800)	184 . l	40	18	80 	19	20 	1	1960 	L	2000			
1										08:02.39) ← C	raftsbury	Sculling Cer	nter
2								08:0	9.95 🕂	-	S	teel City F	Rowing Club	
3								08:10	0.79		В	achelors I	Barge Club	
4						08:19.0	6 +				A	I-America	an Rowing C	amp, LLC A
5			84 🕂					U	ndine Bar	ge Club				
6		08:48	3.47 								A	I-America	an Rowing C	amp, LLC B





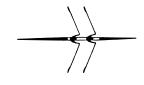
Place	Bow	Organization		Net Time	%	Delta	Raw	Handicap	Penalty	Start	Finish
1st	54	Steel City (M. Maddamma)		06:46.06			06:46.06			07:46:28.11	07:53:14.17
2nd	52	Craftsbury (E. O'Neill)		06:46.22	0.0%	00:00.16	06:46.22			07:45:26.65	07:52:12.87
3rd	53	Vesper A (R. A)		06:49.86	0.9%	00:03.64	06:49.86			07:45:53.92	07:52:43.78
4th	55	Vesper B (L. A)		06:50.16	1.0%	00:00.30	06:50.16			07:46:59.80	07:53:49.96
5th	57	Vesper C (L. C)		06:57.93	2.9%	00:07.77	06:57.93			07:47:54.75	07:54:52.68
6th	59	Malta (M. McManus)		07:00.06	3.4%	00:02.13	07:00.06			07:48:51.11	07:55:51.17
7th	56	Penn AC (J. Schuppe)		07:05.39	4.8%	00:05.33	07:05.39			07:47:29.82	07:54:35.21
	58	Vesper D (V. D)		Scratch							
1	900	1920	1940	1960)	19	80	200	00		
					j						
1							06:46.06		Steel C	City Rowing	Club
2						0	6:46.22		Craftst	oury Sculling	Center
3				0	6:49.86		_		Vespei	r Boat Club /	A
4				06	:50.16		-		Vespei	r Boat Club I	В
5		06:57.93 —							Vespei	r Boat Club (С
6		07:00.06							Malta E	Boat Club	
7		07:05.39							Penn A	A.C. Rowing	Association

Race 12a: 07:45 AM U23 Mens Ltwt 2-Flight



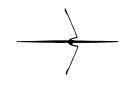
Place	Bow	Organizatio	n	Net Time	%	Delta	Raw	Handicap Penal	ty Start	Finish
1st	66	Dev Camp - Wisc Men (L. McNich	olas)	06:49.36			06:49.36		07:52:38.84	07:59:28.20
2nd	64	Riverside (P. Henson)		06:50.55	0.3%	00:01.19	06:50.55		07:51:41.32	07:58:31.87
3rd	65	USRowing Training Center - OKC	(C. Klein)	06:57.30	1.9%	00:06.75	06:57.30		07:52:13.50	07:59:10.80
4th	63	Cascadilla (J. Redos)		06:59.40	2.5%	00:02.10	06:59.40		07:51:06.85	07:58:06.25
5th	67	Michigan - Men (J. Getz)		07:05.33	3.9%	00:05.93	07:05.33		07:53:05.00	08:00:10.33
1900 L)	1920 19-	1960 	19	980 L	200	0			
1				06	6:49.36		USR Developme	nt Camp - U. W	isconsin Men	
2				(06:50.5	5	<u> </u>	Riverside Boat C	ub	
3		<i>C</i>	6:57.30					USRowing Traini	ng Center - Okl	ahoma
4		06:59.40					Cascadilla Boat (Club, Ltd.		
5	07:05	.33					University of Mich	nigan Mens Cre	w	





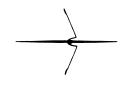
Place	Bow		Organiz	ation		Net Time	%	Delta	Raw	Handicap	Penalty	Start	Finish
1st	72	Vesper (F. A)				07:43.50			07:43.50			07:55:20.64	08:03:04.14
2nd	73	GMS Rowing A	(A. Morss)			07:50.71	1.6%	00:07.21	07:50.71			07:55:55.88	08:03:46.59
3rd	74	GMS Rowing B	(C. Vernazza	1)		08:00.14	3.6%	00:09.43	08:00.14			07:56:26.67	08:04:26.81
1900)	192	20	1:	940	19	60		1980		2000		
						1				<u> </u>			
1									07:43	.50	\ \ \ \ \ \ \ \ \ \ \ \ \ \ \ \ \ \ \	/esper Boa	t Club
2						07:50.71 -	\$ \$\frac{1}{2} \text{L}	_				GMS Rowin	g Center A
3		08:00.14									C	GMS Rowin	g Center B

Race 14a: 07:45 AM U23 Mens Ltwt 1x Flight



Place	Bow		Organi	zation		Net Time	%	Delta	Raw	Handicap	Penalty	Start	Finish
1st	80	Cambridge (A. C	Campbell)			07:03.47			07:03.47			07:58:47.87	08:05:51.34
2nd	82	New York AC (F	F. Petrucci)			07:24.31	4.9%	00:20.84	07:24.31			07:59:52.49	08:07:16.80
3rd	83	Vesper B (P. Oe	ertle)			07:27.45	5.7%	00:03.14	07:27.45			08:00:21.97	08:07:49.42
4th	81	Vesper A (P. Cle	eveland)			07:39.75	8.6%	00:12.30	07:39.75			07:59:21.64	08:07:01.39
5th	84	SoNo (W. Solberg)				07:54.55	12.1%	00:14.80	07:54.55			08:00:48.04	08:08:42.59
1750)	1800 1850 . I . I				190	00		1950		2000		
1										07:03.47	← (Cambridge I	Boat Club
2						7:24.31 -	-					New York A	thletic Club
3		07:27.45									١	esper Boat	Club B
4		07:39.75 +									١	/esper Boat	Club A
5		← 07:54.55										SoNo Rowir	ıg

Race 15a: 07:45 AM U23 Womens Ltwt 1x Flight



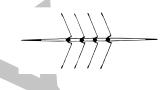
Place	Bow		Organiz	ation		Net Time	%	Delta	Raw	Handicap	Penalty	Start	Finish
1st	86	Durham BC (E.	Boucher)			08:15.87			08:15.87			08:03:11.96	08:11:27.83
2nd	87	Vesper (J. Rolof	ff)			08:28.04	2.5%	00:12.17	08:28.04			08:03:56.74	08:12:24.78
3rd	89	GMS Rowing A	(A. Kobayash	i)		08:33.29	3.5%	00:05.25	08:33.29			08:05:01.03	08:13:34.32
4th	90	GMS Rowing B	(R. Thornton)			08:39.73	4.8%	00:06.44	08:39.73			08:05:28.86	08:14:08.59
1900	0	192	20	19	40	196	60		1980		2000		
		1	ı		I			I		ı			
1									08:1	15.87 —		urham Boa	at Club
2				08:28.	.04	-					V	esper Boa	t Club
3		08:33	29	>								MS Rowin	g Center A
4 -		- 08:39.73										SMS Rowin	g Center B

Race 16a: 08:30 AM U23 Mens 4+ Flight

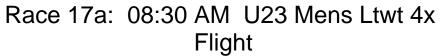


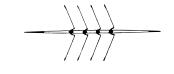
Place	Bow	Organiza	ition	_	Net Time	%	Delta	Raw	Handicap Penalty	Start	Finish
1st	97	Penn AC A (P. Kenny)			06:12.38			06:12.38		08:31:11.38	08:37:23.76
2nd	95	Dev Camp - U Wash (N. Garra	itt)		06:17.64	1.4%	00:05.26	06:17.64		08:29:50.76	08:36:08.40
3rd	98	Penn AC B (K. Kennedy)			06:19.52	1.9%	00:01.88	06:19.52		08:31:37.97	08:37:57.49
4th	94	Wide Load (E. Schwarzenbach	1)		06:27.23	4.0%	00:07.71	06:27.23		08:29:20.11	08:35:47.34
	96	Michigan - Men (A. Scott)			Excluded						
1900 L)	1920	1940 		1960 		1980 	20)))		
1						06:	12.38 <	2 40 40 40	Penn A.C. Rowir	ng Associatio	n A
2				06:17.64		> 			USR Developme	ent Camp - U	. Washington
3			06:19.52	~ > 4 0 4 0 4 0					Penn A.C. Rowir	ng Associatio	n B
4		06:27.23							Wide Load Boat	Club	

Race 17a: 08:30 AM U23 Mens Ltwt 4x Flight



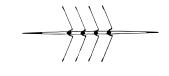
Place	Bow	Organi	zation	Net Time	%	Delta	Raw	Handicap Pe	enalty	Start	Finish
1st	103	Maritime Rowing Club/Sauga [Composite] (P. Lange)	tuck Rowing Club	06:16.60			06:16.60			08:34:32.37	08:40:48.97
2nd	102	Cambridge (M. O'Leary)		06:28.14	3.1%	00:11.54	06:28.14			08:33:58.06	08:40:26.20
190 L	0	1920 . l	1940 . l	19 	60	1	1980		2000		
1							06:16.6	0 - 555	M	laritime Ro	owing Club
2		06:28.14 —					\		С	ambridge	Boat Club





Place	Bow	Organiz	ation	Net Time	%	Delta	Raw	Handicap Pena	lty Start	Finish
1st	103	Maritime Rowing Club/Saugar [Composite] (P. Lange)	06:16.60			06:16.60		08:34:32.37	08:40:48.97	
2nd	102	Cambridge (M. O'Leary)		06:28.14	3.1%	00:11.54	06:28.14		08:33:58.06	08:40:26.20
190	0	1920	1940	19	60		1980	20	000	
1			l				06:16.6	0	Maritime R	owing Club
2		06:28.14 —							Cambridge	Boat Club





Place	Bow		Organiz	ation		Net Time	%	Delta	Raw	Handicap Pe	enalty	Start	Finish
1st	107	Vesper A (A. S)				06:48.79			06:48.79			08:36:49.41	08:43:38.20
2nd	110	GMS Rowing (L.	Robinson)			07:02.32	3.3%	00:13.53	07:02.32			08:38:29.26	08:45:31.58
3rd	109	Vesper B (G. 1)				07:02.56	3.4%	00:00.24	07:02.56			08:38:02.27	08:45:04.83
4th	108	Boston (K. Mallet	t)			07:17.25	7.0%	00:14.69	07:17.25			08:37:20.78	08:44:38.03
1850 L	0	188 . l	30	19	10 	19)40 	I	1970 	ı	200 	0	
1									06	:48.79		Vesper Bo	at Club A
2				0	7:02.32	-						GMS Row	ing Center
3				07	:02.56							Vesper Bo	at Club B
4		07:17	7.25								· · · ·	Boston Ro	wing Club

Race 18a: 08:30 AM U23 Womens 4-Flight



Place	Bow	(Organization		Net Time	%	Delta	Raw	Handicap Penalty	Start	Finish
1st	115	U23 Women's Selection	on Camp A (E. Rodd	y)	06:43.77			06:43.77		08:41:32.26	08:48:16.03
2nd	117	U23 Women's Selection	06:48.03	1.1%	00:04.26	06:48.03		08:43:16.71	08:50:04.74		
3rd	116	Dev Camp - Wisc Wo	06:56.27	3.1%	00:08.24	06:56.27		08:42:29.86	08:49:26.13		
4th	114	Dev Camp - U Minn (r. sartor)		07:03.30	4.8%	00:07.03	07:03.30		08:40:56.05	08:47:59.35
1850 	l	1880	1910 	1940 	1	1970 	L	2000			
1						06:	43.77 📥	US	Rowing A		
2					06:48.03	11		US	Rowing B		
3			06:56.27	tri				US	R Development Cam	p - U. Wiscon	sin Women
4		07:03.30 -				US	R Development Cam	p - University	of Minnesota		